

#### WELCOME Wyoming Statewide Training: Managing Students with Epilepsy

Training will start at 12:30



#### UNIVERSITY OF WYOMING Wyoming Institute for Disabilities



# Wyoming Statewide Training: Managing Students with Epilepsy

David B Wheeler, MD, PhD, Director Wyoming Epilepsy Center

www.wyomingneurology.com



#### Acknowledgment of Sources

This presentation is adapted from the following online programs of the Epilepsy Foundation:

- Managing Students with Seizures provides school nurses with continuing education to address the real and immediate needs of managing students with epilepsy.
- **The School Personnel Training** provides school staff with information about epilepsy, seizures, seizure first aid, and the effects epilepsy can have on the child as a whole.

http://www.epilepsy.com/get-help/services-and-support/training-programs/seizure-training-school-personnel



#### **Purpose of Training**

- To enable school personnel to more effectively manage seizures in students by:
  - Creating a safe and supportive school environment
  - Supporting positive treatment outcomes
  - Teaching school personnel about seizure recognition and first aid
  - Maximizing educational and developmental opportunities



#### **Roles of School Nurses**

- Help to create an environment in which the child continues to achieve educational goals
- Recognize seizure activity and the impact on a students health and daily life
- Ensure appropriate seizure first aid is given
- Coordinate ongoing treatment with the student, parents, the school and the healthcare team
- Train teachers and other personnel to recognize seizures and provide first aid and other out of hospital intervention



#### **Objectives**

- Describe classifications of seizures and epilepsy, potential triggers, and risk factors for seizures and emergencies.
- Describe common treatments for epilepsy, potential side effects, and when referral to epilepsy specialist is necessary.
- Provide appropriate first aid for a student during and after a seizure.



#### **Objectives**

- Implement a Seizure Action Plan in a school environment utilizing safe practices for medication administration.
- Implement strategies to alleviate psychosocial aspects of epilepsy for students, parent and teachers.
- Utilize resources to train school personnel on safe care and assistance in students with seizures.



# Classifications of seizures and epilepsy

Potential triggers, and risk factors for seizures and emergencies



#### **Seizures and Epilepsy**

- Seizure is a symptom of a disturbance in the electrical activity of the brain
- Epilepsy is a disorder characterized by a tendency for recurrent unprovoked seizures
  - Recurrent 2 or more
  - Unprovoked not caused by other known medical issues
- Epilepsy = SEIZURE DISORDER



## **Epilepsy is a Common Problem**

- About 2.2 million Americans have epilepsy
- More than 65 million worldwide have epilepsy
- Affects more than 315,000 students in the U.S.
- 150,000 people/year newly diagnosed epilepsy
- 1:26 people will develop epilepsy in their lifetime
- Epilepsy is the 4<sup>th</sup> most common neurological disorder after:
  - 1) Migraines 2) Stroke 3) Alzheimer disease



#### What Causes Epilepsy?

• For approximately 70% of students who are diagnosed with epilepsy the cause is either:

– Unknown

- Presumed to be genetic
- For the remaining 30%, the seizures are symptoms of a known cause such as:
  - Stroke, hypoxic injury, tumor, trauma, fever, infection, intoxication, demyelination...



#### **Risk Factors for Childhood Onset Epilepsy**

- Seizures onset before 1 year of age
- Prior provoked seizures
- Neuro-developmental delays
- Intellectual disability and cerebral palsy
- Prolonged or complex febrile seizures



## **Seizure Triggers and Precipitants**

- Missed or late medication
- Emotional stress
- Sleep deprivation
- Hormonal changes
- Alcohol
- Recreational drugs
- Drug interactions

- Missed meals, specific foods or drinks
- Nutritional deficiencies
- Specific stimuli
  - Flashing lights or patterns (flashing lights, videogames, computers)
  - Hyperventilation
  - Loud or specific sounds
  - Other stimuli



#### Phases of a Seizure

- Prodrome Behavioral changes seen hours or days before a seizure
- Aura First symptom of a seizure, often called a "warning," most commonly seen with partial seizures
- Ictus What is seen/felt during a seizure
- Postictal What is seen/felt after the seizure, until the brain recovers to baseline



#### **Seizure Behaviors or Characteristics**

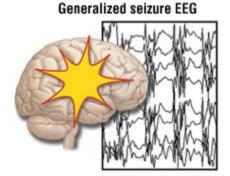
- Behaviors in a seizure are:
  - Episodic
  - Often sudden and unexpected
  - Stereotypic look the same or similar each time
  - Variable intensity
- Seizure behaviors may or may not be modifiable by environmental or behavioral factors



#### **Seizure Classification**

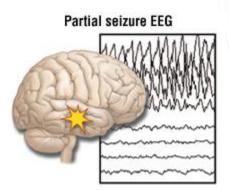
#### **Generalized Seizures**

- Involves whole brain
- Convulsions, staring, muscle spasms, and falls
- Most common are absence and tonic-clonic



#### **Partial or Focal Seizures**

- Start in one part of brain
- Symptoms relate to the part of the brain effected





#### **Tonic-Clonic Seizure**

- A sudden hoarse cry
- Loss of consciousness; may fall if standing
- Muscles become tonic or stiff
- Convulsions (stiffening of arms and legs followed by rhythmic jerking)
- Shallow breathing and drooling may occur
- Possible loss of bowel or bladder control
- Occasionally cyanosis (skin, nails, lips may turn blue)
- Generally lasts 1 to 3 minutes
- Usually followed by confusion, headache, tiredness, soreness, speech difficulty
- Biting of tongue or inside of mouth may occur



#### Absence [ab-sahns] Seizures

- Pause in activity with blank stare
- Brief lapse of awareness
- Possible chewing or blinking motion
- Usually lasts 1-10 seconds
- May be confused with:
  - daydreaming
  - inattentiveness





#### **Other Generalized Seizures**

- Myoclonic rapid, brief muscle contractions, may occur singly or in clusters, affect certain muscle groups, or one or both sides of body
- *Tonic* bilateral stiffening or posturing of body
- Atonic (drop attack) loss of tone, may result in drop of head, trunk, or whole body



#### **Simple Partial Seizures**

- Consciousness is not impaired
- Involuntary movements (isolated twitching or movements of arms, face, legs)
- Sensory symptoms (tingling, numbress, sounds, smells, tastes, visual distortions)
- Psychic symptoms (déjà vu, hallucinations, fear, anxiety, "a feeling they can't explain")
- Duration is usually less than 1 minute
- May be confused with: acting out, mystical experience, other sensory experiences, psychological problems



#### **Complex Partial Seizures**

- Altered awareness
- Blank stare/dazed look
- Automatisms
  - repetitive hand movements, lip smacking, chewing)
- Nonsensical speech, content inappropriate, or unable to talk
- Clumsy or disoriented
   movements

- Aimless walking
- Picking things up
- Often lasts 1 to 3 minutes
- Often followed by tiredness, headache or nausea
- May be confused with:
  - drunkenness or drug abuse
  - aggressive behavior



#### **Secondarily Generalized Seizures**

- Partial seizure spreads to involve entire brain
- Begins with simple or complex partial seizure
- May spread rapidly or occur after a typical partial seizure
- Generalized seizure may consist of:
  - Tonic stiffening of muscles, rigid tone
  - Atonic loss of tone
  - Tonic clonic stiffening and jerking movements



#### **Non-Epileptic Seizures or Events**

- Events that look like epilepsy seizures but on EEG monitoring have no correlate (abnormal electrical discharges at time of clinical symptoms)
- Video-EEG monitoring is the most effective way of diagnosing events
- Can be caused by a variety of physical or psychological factors (depression; anxiety; PTSD; sexual, physical or emotional abuse)



# **Students with Epilepsy – Outlook**

- Students may outgrow epilepsy may be seizure free and off medications as adults
- Majority of seizures are not medical emergencies and end on their own
- Some students have more than one type of seizure
- ~2/3 of students have complete or almost complete seizure control when they take medication as prescribed
- ~30% do not achieve control with medical therapy



# **Intractable or Refractory Epilepsy**

Students with intractable seizures:

- Have failed at least two adequate trials of appropriate medications for their seizure type
- May have underlying structural changes in the brain and other neurological problems
- Pose the greatest challenge for the school nurse



#### **Risks with Seizures and Epilepsy**

- Seizures can result in injury or adverse events
- Seizure emergencies, though rare, can be lifethreatening
- Seizures and seizure emergencies are unpredictable and episodic – a rapid response to appropriate treatment is crucial



#### **Types of Emergencies in Students with Epilepsy**

- Seizure emergencies
  - Potential emergency changes in typical seizure clusters or frequency
  - Actual emergency status epilepticus
- Injuries or adverse events
  - Physical injuries
  - Delayed or unrecognized complications of seizures
    - aspiration pneumonia, head trauma, fracture
  - Serious treatment side effects
  - Worsening of comorbid conditions



#### **Convulsive Status Epilepticus**

- One tonic clonic seizure lasting 5 minutes or longer
- Multiple seizures occur without recovery to baseline between events



#### **Non-convulsive Status Epilepticus**

- Usually involves partial or absence seizures
- Prolonged or clusters of seizures
- Multiple seizures without recovery to baseline
- Difficult to detect student may appear confused or in a postictal phase of a seizure



#### **Death in Epilepsy**

- People may die during a seizure or due to complications from a seizure or status epilepticus
- The most common form of death in epilepsy is **SUDEP**, Sudden Unexplained Death in Epilepsy
  - applies to a sudden death in someone known to have epilepsy, in the absence of an obvious cause for the death



# Common treatments for epilepsy

Potential side effects, and when referral to epilepsy specialist is necessary.



#### **Treatment Options**

- Antiepileptic Drugs (AEDs)
  - Chronic management prevent seizures
  - PRN or rescue AEDs stop seizures and prevent emergencies
- Surgery
- Dietary therapy
- Devices Vagus Nerve Stimulation (VNS)



#### **Effectiveness of AEDs**

- Before 1993, drug choices for epilepsy were limited
- Since 1993, many new products
- 50 to 60% of those with newly-diagnosed epilepsy become seizure free on medication
- About 1/3 of people with epilepsy have seizures that are not controlled by medication



#### **Older AEDs**

- Carbamazepine (Tegretol, Tegretol XR, Carbatrol)
- Clorazepate (Tranxene)
- Clonazepam (Klonopin)
- Ethosuximide (Zarontin)

- Phenobarbital
- Phenytoin (Dilantin, Phenytek)
- Valproic acid (Depakene)
- Valproate sodium (Valproate)



#### **Newer AEDs (since 1990)**

- ACTH (Acthar)
- Clobazam (Onfi)
- Ezogabine (Potiga)
- Felbamate (Felbatol)
- Gabapentin (Neurontin)
- Lacosamide (Vimpat)
- Lamotrigine (Lamictal)
- Levetiracetam (Keppra)

- Oxcarbazepine (Trileptal)
- Perampanel (Fycompa)
- Pregabalin (Lyrica)
- Rufinamide (Banzel)
- Tiagabine (Gabitril)
- Topiramate (Topamax)
- Vigabatrin (Sabril)
- Zonisamide (Zonegran)



#### **Side Effects of AEDs Overview**

- Side effects can be unpredictable. Some are dose dependent, others occur regardless of dose
- Newer AEDs generally have fewer cognitive effects
- Behavior and mood changes are often difficult to sort out and are not necessarily dose-related
- Long term effects unclear, but even mild side effects can have a significant impact on individual student
- Report any physical, cognitive, mood or behavioral changes to student's family and to health care provider as requested



### **Common AED Side Effects**

### **Dose-related/toxic:**

- Diplopia, blurry vision
- Dizziness, lightheadedness
- Sedation
- Slowed thinking
- Feeling drunk
- Coordination problems
- Unsteady walking

### Drug-related:

- Cognitive problems
- Fatigue, sedation
- Weight gain or loss
- Cosmetic acne, excessive hairiness, or hair loss
- Hyperactivity
- Personality changes
- Mood changes, depression



# **Drug Reaction Warning Signs**

- Rash
- Prolonged fever
- Severe sore throat
- Mouth ulcers
- Easy bruising

- Weakness
- Excessive fatigue
- Swollen glands
- Lack of appetite
- Increased seizures

### Contact Child's Healthcare Provider THESE ARE SERIOUS BUT NOT COMMON!



### **Generic versus Brand Name AEDS**

- In most situations, generic forms of AEDs are appropriate
- Change in seizures or side effects may occur with some drugs
- Switching between formulations is the major concern
  - From brand to generic or generic to brand
  - From one generic manufacturer to another



### **Concerns with Generic AEDs**

- Avoid switching between formulations without approval of epilepsy provider
- Some students may need to remain on brand or use consistent manufacturer of a generic AED
- Family, student and school nurse should be aware of when change in formulation occurs

watch for change in seizures or side effects



### When to Refer to an Epileptologist?

- Failure of two or more appropriate trials of seizure medication
- Uncontrolled seizures and status epilepticus

   When not already under the care of a specialist
- Difficult to diagnose events or spells
- Significant mood and anxiety disturbances
- Major memory and learning deficits
- Sudden change in seizure type
- Signs of medication side effects or intolerance



# **Epilepsy Surgery**

- Considered for people with refractory epilepsy
- Surgical evaluations:
  - Video EEG monitoring
  - neuropsychological testing
  - Imaging: MRI, SPECT, PET
  - Magnetoencephalography (MEG)
- Different types of surgery: focal resection, lesionectomy, hemispherectomy, corpus callosotomy



# **Epilepsy Surgery**

- Post-surgical seizure-free rates vary
  - temporal lobectomy > lesionectomy > non-lesional
- Usually requires short hospital stay
  - student likely will miss several weeks of school which may require a home school plan
- Accommodations may be needed for before and after surgery for a period of time



### **Transient Surgical Side Effects**

- Headaches
- Dizziness and unsteadiness
- Aching jaw
- Swelling or bruising of head and face
- Blurred vision
- Depression or mood changes, usually temporary
- Sensory changes, especially numbress around the operation site



# **Dietary Therapies**

- Ketogenic diet
- Modified Atkins diet
- Low Glycemic diet



### **Ketogenic Diet**

- Produces ketotic state using diet high in fat, low in carbohydrates, and adequate protein
- Easiest to use in children when food choices can be controlled
- Effective for all seizure types
- May require hospitalization to start strict diet
- May require 2-3 days of fasting before the diet begins
- Side effects can include constipation, metabolic acidosis, weight changes, dyslipidemia, renal calculi



### **Modified Atkins & Low Glycemic Diets**

### MAD

- No restrictions on fluid, calories or proteins
- Monitors carbohydrates,
- Encourages fats

### LGD

- focuses on carbohydrates with low glycemic index and portion size
- Used as add-on therapy with AEDs
- More liberal food choices and amounts
- More palatable (or agreeable) and less restrictive than KD
- Often better adherence



# **Considerations: Dietary Therapy**

- Be aware of hidden sources of carbohydrates
  - toothpastes, mouth swabs, mouthwash, sugarless gums, diet or sugar-free drinks
- Need strategies for managing intercurrent illnesses
  - what OTC medicines can be used
  - what to do when child can't eat or drink



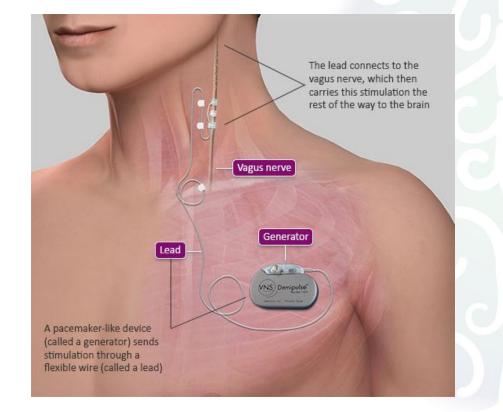
# **Managing Diet Therapies at School**

- Ensure that child:
  - Eats only food sent from home or approved by parent(s)
  - Completes entire meal and recommended fluids
  - Avoids fluids with carbohydrates
- School nurse should:
  - Notify parent(s) if student doesn't complete meals
  - Work with parents on allowed foods/fluids for parties or special occasions, i.e. ketogenic or specified treats



# Vagus Nerve Stimulation (VNS)

- A programmable pulse generator implanted subcutaneously in upper left chest or left armpit
- Electrode wrapped around the left vagus nerve
- Side effects at time of stimulation may include hoarseness, coughing and shortness of breath
- Settings or 'dose' of stimulation is preprogrammed during clinic visits





# First aid for a student during and after a seizure.



### Using VNS Magnet to Shorten / Stop Seizures

- To stop or shorten a seizure: the student or an observer may swipe the magnet over the VNS generator when seizure symptoms are seen or felt to trigger a burst of stimulation
  - Magnet may be used multiple times as needed, typically with at least a minute between swipes
- To turn off stimulation (i.e. to prevent side effects): tape or secure the magnet over the generator.
- Typically worn on wrist or belt
- Include magnet use in Seizure Action Plan
- For a free video and more information visit <u>www.vnstherapy.com</u>



### **Rescue Medications for Seizures**

- Prescribed for students who tend to have seizure clusters or are at risk for seizure emergencies
- Rescue medicines include:

– lorazepam, diazepam, midazolam

- May be given in different ways:
  - oral, sublingual, buccal, rectal, intranasal
- Current common forms include:
  - Lorazepam oral, sublingual or buccal
  - Diazepam rectal gel
- Other medicines and delivery systems being tested such as intranasal midazolam



# Diazepam Rectal Gel (Diastat™)

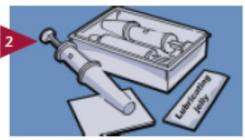
- Most commonly prescribed medication for out-ofhospital use
- Comes in pre-packaged syringes for rectal administration
  - Concerns expressed by other school nurses include privacy, ability to assess when to administer, and respiratory depression
- Dosages are tailored to the child's weight
- Begins working within 15 minutes
- Usually well-tolerated, but some students may be tired after the drug is given
- respiratory depression is **NOT** a common side effect!



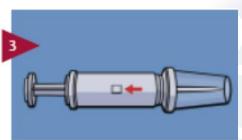
### **Diastat™ Administration**



Put person on their side where they can't fall.



Get medicine.



Get syringe. Note: seal pin is attached to the cap



Push up with thumb and pull to remove cap from syringe. Be sure seal pin is removed with the cap.



Lubricate rectal tip with lubricating jelly.



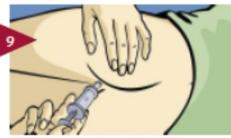
Turn person on side facing you.



Bend upper leg forward to expose rectum.



Separate buttocks to expose rectum.



Gently insert syringe tip into rectum. Note: rim should be snug against rectal opening.



### Diastat<sup>™</sup> Administration (cont'd)

#### SLOWLY...



Slowly count to 3 while gently pushing plunger in until it stops.

#### **ONCE DIASTAT<sup>®</sup> IS GIVEN**



Keep person on the side facing you, note time given, and continue to observe.

#### **DIASTAT** Indication

DIASTAT<sup>●</sup> AcuDia<sup>TM</sup> (diazepam rectal gel) is a gel formulation of diazepam intended for rectal administration in the management of selected, refractory patients with epilepsy, on stable regimens of AEDs, who require intermittent use of diazepam to control bouts of increased selzure activity, for patients 2 years and older.

#### Important Safety Information

in clinical trials with DIASTAT\*, the most frequent adverse event was somnolence (23%). Less frequent adverse events reported were dizziness, headache, pain, vasodilatation, diarrhea, ataxia, euphorta, incoordination, asitima, rash, abdominal pain, nervousness, and rhinitis (1%-5%).

#### COUNT OUT LOUD TO THREE...1...2...3



Slowly count to 3 before removing syringe from rectum.



Slowly count to 3 while holding buttocks together to prevent leakage.

Doctor's number:

#### CALL FOR HELP IF ANY OF THE FOLLOWING OCCUR

· Seizure(s) continues 15 minutes after giving DIASTAT® or per the doctor's instructions:

- · Seizure behavior is different from other episodes
- . You are alarmed by the frequency or severity of the seizure(s)
- · You are alarmed by the color or breathing of the person
- The person is having unusual or serious problems

Local emergency number:

(Please be sure to note if your area has 911)

Information for emergency squad: Time DIASTAT<sup>®</sup> given:\_\_\_\_\_ Dose: \_\_\_\_\_







### **Routine First Aid: Care and Comfort**

- DO NOT GIVE ANYTHING by mouth until the student is back to normal state and able to swallow normally
- Most seizures are not medical emergencies
- Basic first aid may vary depending on whether there is:
  - No change in awareness or consciousness
  - Altered awareness
  - Loss of consciousness



### **Interventions for Seizure First Aid**

- VNS Magnet May be used at any time during a seizure
- Rescue Medications May be prescribed after a specific number of seizures, length of seizure, or change in pattern
- ALWAYS refer to student's Seizure Action Plan for what to use and when to intervene



### No Change in Consciousness:

### **Simple Partial Seizure**

- Stay calm
- Time seizure
- Reassure student that he or she is safe
- Explain to others if necessary
- Protect student's privacy



### **Altered Awareness:**

### **Complex Partial Seizure**

- Speak softly and calmly
- Guide away from potentially harmful objects such as tables, chairs and doors
- Allow for wandering in a contained area
- If event lasts beyond what is routine for that student or another seizure begins before full awareness is regained, follow emergency protocol
- DO NOT restrain or grab (may result in combativeness)
- DO NOT shout or expect verbal instructions to be obeyed



### Loss of Consciousness:

### **Generalized Tonic-Clonic Seizure**

- Protect from harm
  - Cushion and protect head
  - Remove harmful objects
- Ensure airway is unobstructed
  - Turn student on one side
  - Keep head in neutral position
- Observe and time events
- Remain with student until fully conscious
- Follow the student's Seizure Action Plan

- **DO NOT** put anything in mouth
- DO NOT restrain



# When is a Seizure an Emergency?

- First time seizure
- Convulsive seizure lasting more than 5 minutes
- Repeated seizures without regaining consciousness
- More seizures than usual or change in type
- Student has diabetes or is pregnant
- Seizure occurs in water or fluid is aspirated
- Student is injured
- Parents request emergency evaluation
- Problem breathing after seizure ends

Follow the seizure emergency definition and protocol as defined by healthcare provider and in **Seizure Action Plan** 



### **Use of PRN Rescue Medications**

- Prescribed for seizure clusters and prolonged seizures
- Emergency protocol should include:
  - Medication name and dosage
  - How and when it should be given
  - Specific administration instructions
  - What to do following administration
- Monitor responses and side effects

### Follow Seizure Action Plan emergency response protocol



### **Tonic-Clonic Seizure in a Wheelchair**

- Do not remove from wheelchair unless absolutely necessary
- Secure wheelchair to prevent movement
- Fasten seatbelt (loosely) to prevent student from falling from wheelchair
- Protect and support head
- Ensure breathing is unobstructed and allow secretions to flow from mouth
- Pad wheelchair to prevent injuries to limbs
- Follow relevant seizure first aid protocol



# **Tonic-Clonic Seizure on School Bus**

- Safely pull over and stop the bus
- Place the student on one side across a seat facing away from the seat back (or in the aisle if necessary)
- Follow standard seizure first aid protocol until the seizure abates and child regains consciousness
- Contact relevant school or emergency personnel or continue to the destination based on the student's Seizure Action Plan and school policies



# **Tonic-Clonic Seizure in Water**

- Place the student on their back and support head so that their head, mouth and nose are always above the water
- Remove the student from the water as soon as it can be done safely
- If the student is not breathing, begin rescue breathing
- Always transport the child to the emergency room even if he/she appears fully recovered



# **Seizure Action Plan**

Implementation in a school environment utilizing safe practices for medication administration.



# **Seizure Action Planning**

- Assess student needs and gather information
- Customize a Seizure Action Plan
- <u>T</u>each school personnel and tailor interventions as needed



### Seizure Action Planning Process

- Requires input and planning by the health care provider(s), parent(s), student, and school nurse
- Provides basic information about student's seizures, seizure first aid, safety, and emergency response
- Should generally be signed and approved by the treating health care provider, parent, and school nurse
- Distribute to relevant school personnel with parent(s) permission at the beginning of a school year, upon diagnosis or when a change in health status occurs
- Copy of Seizure Action Plan should be maintained by family and student's doctor or epilepsy team

This stur school h		ated for a seizur	e disorder. The	information below should	assist you if a seizure occurs during	
Student's				Date of Birth		
Parent/Gu	Jardian			Phone	Cell	
Other Em	ergency Contact			Phone	Phone Cell	
Treating P	Physician			Phone		
Significant	t Medical History					
Seizure	Information					
Sei	izure Type	Length	Frequency	Description		
Seizure tri	iggers or warning	signs:	Studer	t's response after a seizure:		
Basic F	irst Aid: Care &	Comfort			Basic Seizure First Aid	
	scribe basic first a	Stay calm & track time     Keep child safe     Do not restrain				
Does stud		<ul> <li>Do not put anything in mouth</li> </ul>				
				Vec No.		
		the classroom af r returning studer		🗆 Yes 🔹 🗋 No		
	ent need to leave scribe process fo			🛛 Yes 🗌 No	<ul> <li>Stay with child until fully consciou</li> <li>Record seizure in log</li> <li>For tonic-clonic seizure:</li> </ul>	
If YES, de	escribe process fo	r returning studer		🛛 Yes 🗌 No	Stay with child until fully consciou     Record seizure in log     For tonic-clonic seizure:     Protect head	
If YES, de	escribe process fo	r returning studer		O Yes O No	Stay with child until fully consciou     Record seizure in log     For tonic-clonic seizure:     Protect head	
If YES, de Emerge A "seizure	ency Response ency Response	r returning studer			Stay with child until fully consciou     Record seizure in log     For tonic-clonic seizure:         Protect head         Keep airway open/watch breathin         Turn child on side	
If YES, de Emerge A "seizure	escribe process fo	r returning studer	nt to classroom:	DI	Stay with child unfi fully consciou     Record seizure in log     For tonis-clonic seizure:     Protect head     Keep airway open/watch breathin     Turn child on side     A seizure is generally	
If YES, de Emerge A "seizure	ency Response ency Response	Seizure Eme (Check all that	nt to classroom: ergency Protoc	DI	Stay with child until fully consideu     Record seizure in log     For tonic-stonic seizure:     Protect head     Keep airway open/watch breathin     Turn child on side     A seizure is generally     considered an emergency w     Convulsite (tonic-choic) seizure!	
If YES, de Emerge A "seizure	ency Response ency Response	Seizure Eme (Check all that	nt to classroom: ergency Protoc apply and clarify I	ol velow)	Stay with chick until fully consideu     Record seizure in log     For tonic-stonic seizure:         Protect head         Notes invay open/watch breathin         Turn chick on side         A seizure is generally         considered an emergency w         Convulsive (tonic-clonic) seizure i         longer than 5 minutes	
If YES, de Emerge A "seizure	ency Response ency Response	Seizure Eme (Check all that Contact s Call 911 f	nt to classroom: ergency Protoce apply and clarify I school nurse at_	ol selow)	Stay with chick until fully consideu     Record seizure in log     For tonic-stonic seizure:         Protect head         Notes invay open/watch breathin         Turn chick on side         A seizure is generally         considered an emergency w         Convulsive (tonic-clonic) seizure i         longer than 5 minutes	
If YES, de Emerge A "seizure	ency Response ency Response	Seizure Eme (Check all that Contact s Call 911 f Notify par	ergency Protoce apply and clarify the for transport to _ rent or emergence	ol selow)	Stay with child until fully consideu     Record seizure in log     For tonic-ctonic seizure:     Protect head     Keep airway open/watch breathin     Turn child on side     A seizure is generally     considered an emergency w     Convulsive (tonic-cohoic) seizure i     longer than 5 minutes     Student has repeated seizures w     regaining consciousness     Student is injured on has diabetes	
If YES, de Emerge A "seizure	ency Response ency Response	Seizure Eme (Check all that Contact s Call 911 f Notify par	ergency Protoc: apply and clarify the cohool nurse at for transport to ent or emergency more er emergency more	oł elow) cy contact	Stay with entit until fully consciou     Record seizure in log     For tonic-ctonic seizure:     Protect head     Keep airway open/watch breathin     Turn entid on side     Considered an emergency w     Considered an emergency we     Consulsive (tonic-ctonic) seizure     Student has repeated seizures w     repaining consciousness     Student has a first-time seizure     Student has a first-time seizure	
If YES, de Emerge A "seizure	ency Response ency Response	Seizure Eme (Check all that Contact s Call 911 f Notify par	ergency Protoc: apply and clarify the cohool nurse at for transport to ent or emergency more er emergency more	oł elow) cy contact	Stay with entit until fully considured Record seizure in too seizure : no For tonic-stonic seizure: Protect head Keep airway open/watch breathin Turn entid on aide A seizure is generally considered an emergency we Convulsive (tonic-stonic) seizure : in oper than 5 minutes Student has repeated seizures wi regaining consciourness Student is nigured or has diabeter Student has a first-time seizure Student has a first-time seizure Student is nigured or has diabeter Student has a first-time seizure      Student has a first-time seizure      Student is nigured or has diabeter Student i	
If YES, de Emerge A "seizure this studer	ency Response ency Response emergency" for nt is defined as:	Seizure Emer (Check all that Contact s Contact s Contoff par Administe Notify doo Cother	ergency Protoc apply and elarify I chool nurse at _ for transport to _ erement or emergency me tor	oł elow) cy contact	Stay with chick until fully consolidu     Record seizure in log     For tonic-stonic seizure:     Protect head     Keep airway open/watch breathin     Turn chick on spice     A seizure is generally     considered an emergency w     Connuksite (tonic-chick) seizure I     longer than 5 minutes     Student has repatied seizures wi     regaining consciousness     Student has a first-time seizure     Student has a seizure in water	
If YES, de Emerge A "seizure this studer Treatme Emerg.	escribe process for ency Response emergency' for nt is defined as: ent Protocol Du	r returning studer Seizure Emo (Check all that Contacts 5 Call 911 Notify par Administe Notify for Other uring School He Dosa	ergency Protoc apply and clarify I chool nurse at rent or emergency me tor entor function me tor ours (include ge &	ol pelow) or contact diations as indicated below <b>daily and emergency me</b>	Stay with entit until fully consolidu     Record seizure in 0g     For tonic-stonic seizure:     Protect head     Keep airway open/watch breathin     Tum child on side     A seizure is generally     considered an emergency w     Convidue (toric-choic) seizure i     longer than 5 minutes     Student has repeated seizures wi     regaining consciousness     Student has a first-time seizure     Student has a seizure in water     dications)	
If YES, de Emerge A "seizure this studer	ency Response ency Response emergency" for nt is defined as:	seizure Em (Check al that Crack al that Call 911 f Notify par Notify for Other units School H	ergency Protoc apply and clarify I chool nurse at rent or emergency me tor entor function me tor ours (include ge &	ol pelow) or contact diations as indicated below <b>daily and emergency me</b>	Stay with chick until fully consolidu     Record seizure in log     For tonic-stonic seizure:     Protect head     Keep airway open/watch breathin     Turn chick on spice     A seizure is generally     considered an emergency w     Connuksite (tonic-chick) seizure I     longer than 5 minutes     Student has repatied seizures wi     regaining consciousness     Student has a first-time seizure     Student has a seizure in water	
If YES, de Emerge A "seizure this studer Treatme Emerg.	escribe process for ency Response emergency' for nt is defined as: ent Protocol Du	r returning studer Seizure Emo (Check all that Contacts 5 Call 911 Notify par Administe Notify for Other uring School He Dosa	ergency Protoc apply and clarify I chool nurse at rent or emergency me tor entor function me tor ours (include ge &	ol pelow) or contact diations as indicated below <b>daily and emergency me</b>	Stay with entit until fully consolidu     Record seizure in 0g     For tonic-stonic seizure:     Protect head     Keep airway open/watch breathin     Tum child on side     A seizure is generally     considered an emergency w     Convidue (toric-choic) seizure i     longer than 5 minutes     Student has repeated seizures wi     regaining consciousness     Student has a first-time seizure     Student has a seizure in water     dications)	
If YES, de Emerge A "seizure this studer Emerg. Med. /	escribe process fo ency Response emergency for nt is defined as: ent Protocol Du Medication	Seizure Eme (Check all that Contact s Contact s Contact s Contact s Contact s Contact s Administe Notify dox Administe Notify dox Other Units Dosa Time of D	ergency Protoco apply and clarify 1 chool nurse at	ol elow) edioations as indicated below daily and emergency mer Common Side E	Stay with chick until fully conscious     Record seizure in 0     For tonic-ctonic seizure:     Protect head     Keep airway open/watch breathin     Turn which on side     A seizure is generally     considered an emergency w     Convolvie (tonic-ctonic) secure i     longer than 5 minutes     Student has a final-time seizure     Student has a seizure in water	
If YES, de Emerge A "seizure this studer Emerg. Med. /	escribe process for ency Response emergency' for nt is defined as: ent Protocol Du	Seizure Eme (Check all that Contact s Contact s Contact s Contact s Contact s Contact s Administe Notify dox Administe Notify dox Other Units Dosa Time of D	ergency Protoco apply and clarify 1 chool nurse at	ol elow) edioations as indicated below daily and emergency mer Common Side E	Stay with chick until fully conscious     Record seizure in 0     For tonic-ctonic seizure:     Protect head     Keep airway open/watch breathin     Turn which on side     A seizure is generally     considered an emergency w     Convolvie (tonic-ctonic) secure i     longer than 5 minutes     Student has a final-time seizure     Student has a seizure in water	
If YES, de Emerge A "seizure this studer Treatmee Emerg. Med. / Does stud	escribe process for ency Response emergency' for nt is defined as: ent Protocol Du Medication	seizure Emw (Check all that Contact s Call 911 1 Contact s Call 911 1 Call 911 1 Notify dos Other uring School Hu Dosa Time of D	ergency Protocc apply and clarity to chool nurse at for transport to rent or emergency me tor cours (include ay Given	ol elow) edioations as indicated below daily and emergency mer Common Side E	Stay with entit until fully consolidu     Record seizure in 0     For tonic-stonic seizure:     Protect head     Keep airway open/watch breathin     Turn child on side     A seizure is generally     considered an emergency w     Connxidered an emergency w     Connxidered an emergency w     Constidered an emergency w     Student has repeating on sciousness     Student has a first-time seizure     Student has a seizure in water     Student has a seizure in water     Student has a seizure in water	
If YES, de Emerge A "seizure this studer Treatme Emerg. Med. / Does stud	escribe process for ency Response emergency' for nt is defined as: ent Protocol Du Medication	r returning studer Seizure Em (Check all that Contacts Contacts Contacts Administe Administe Notify par Administe Notify par aring School H  Soss Time of D  Soss Soss Soss Soss Soss Soss Soss So	ergency Protoco apply and clarify 1 chool nurse at for transport to erent or emergency mo ctor ours (include: ge & ay Given or? Yes ons (regardin	ol elow) y contact daily and emergency mee Common Side E	Stay with entit until fully consolidu     Record seizure in 0     For tonic-stonic seizure:     Protect head     Keep airway open/watch breathin     Turn child on side     A seizure is generally     considered an emergency w     Connxidered an emergency w     Connxidered an emergency w     Constidered an emergency w     Student has repeating on sciousness     Student has a first-time seizure     Student has a seizure in water     Student has a seizure in water     Student has a seizure in water	
If YES, de Emerge A "seizure this studer Treatme Emerg. Med. / Does stud	escribe process fo ency Response emergency for nt is defined as: ent Protocol Du Medication	r returning studer Seizure Em (Check all that Contacts Contacts Contacts Administe Administe Notify par Administe Notify par aring School H  Soss Time of D  Soss Soss Soss Soss Soss Soss Soss So	ergency Protoco apply and clarify 1 chool nurse at for transport to erent or emergency mo ctor ours (include: ge & ay Given or? Yes ons (regardin	ol elow) y contact daily and emergency mee Common Side E	Stay with entit until fully consolidu     Record seizure in 0     For tonic-stonic seizure:     Protect head     Keep airway open/watch breathin     Turn child on side     A seizure is generally     considered an emergency w     Connxidered an emergency w     Connxidered an emergency w     Constidered an emergency w     Student has repeating on sciousness     Student has a first-time seizure     Student has a seizure in water     Student has a seizure in water     Student has a seizure in water	
If YES, de Emerge A "seizure this studer Treatmet Emerg. Med. / Does stud Special Describe a	escribe process fo ency Response emergency for nt is defined as: ent Protocol Du Medication	r returning studer Seizure Em (Check all that Contacts Contacts Contacts Administe Administe Notify par Administe Notify par aring School H  Soss Time of D  Soss Soss Soss Soss Soss Soss Soss So	ergency Protoco apply and clarify 1 chool nurse at for transport to erent or emergency mo ctor ours (include: ge & ay Given or? Yes ons (regardin	ol eelow) cy contact daily and emergency mee Common Side E On o If YES, describe n g school activities, sports	Stay with entit until fully consolidu     Record seizure in 0     For tonic-stonic seizure:     Protect head     Keep airway open/watch breathin     Turn child on side     A seizure is generally     considered an emergency w     Connxidered an emergency w     Connxidered an emergency w     Constidered an emergency w     Student has repeating on sciousness     Student has a first-time seizure     Student has a seizure in water     Student has a seizure in water     Student has a seizure in water	



### **Assessment & Information Gathering**

- Have parent or guardian complete and sign a Parent Questionnaire
- Gather seizure history and treatment information
- Speak with the student's medical team to clarify treatment and emergency response protocol
- Observe and document any in-school seizures
- Plan with teachers and other school personnel and family about:
  - Possible seizure precipitants (triggers)
  - Observed or perceived impact on learning and behavior



### **Assessment & Information Gathering**

- Consider transportation issues
- Complete a school safety assessment
  - Identify student activities that may need to be modified or necessitate special precautions
  - Identify environmental risks and need for safety precautions
- Determine best method to communicate with parents and medical team



### Questionnaire for Parent(s)

- Encourage parent(s) to complete form May take persistence or help
- Interview the parent(s) to obtain and clarify information
- Update annually and when any changes occur

Please complete all quest needs and providing a po- please contact your child?	sitive and supportiv					
Contact Information						
Student's Name			School Year	Date of Birth		
School			Grade	Classroom		
Parent/Guardian			Phone	Work	Cell	
Parent/Guardian Email						
Other Emergency Contact			Phone	Work	Cell	
Child's Neurologist			Phone	Location		
Child's Primary Care Doctor			Phone	Location		
Significant Medical Histor	y or Conditions					
Seizure Information						
1. When was your child 2. Seizure type(s) Seizure Type	Length	Frequency	Description			
3. What might trigger a	seizure in your chil	d?				
<ol> <li>Are there any warning If YES, please explain</li> </ol>	r	changes before th	ne seizure occurs?	O YES O	NO	
5. When was your child				_		
<ol><li>Has there been any r If YES, please explai</li></ol>		ur child's seizure	patterns? 🛛 Y	ES 🗆 NO		
7. How does your child		e is over?				
8. How do other illnesse						
Basic First Aid: Care	& Comfort			Bas	sic Seizure First	
<ol><li>What basic first aid p school?</li></ol>	rocedures should b	be taken when you	ır child has a seizure in	Keep c     Do not     Do not     Stay with	alm & track time hild safe restrain put anything in mout ith child until fully cor I seizure in log	
10. Will your child need to			? I YES I NO	For tonic-     Protect	clonic seizure:	



#### Seizure Observation Record

- To be completed by school personnel when reporting a seizure(s)
- Helps to identify seizure types, duration, triggers, and patterns
- Helpful to use for planning appropriate seizure plans, safety precautions, and need for accommodations or changes

(HELKEXnow	
STRONGER	TOGETHER

#### Seizure Observation Record

Student Name:					
Date & Time					
Seizure Length					
Pre-Seizur	e Observation (Briefly list behaviors,				
triggering e	vents, activities)				
Conscious (yes/no/altered)					
Injuries? (briefly describe)					
Muscle Tone/Body Movements	Rigid/clenching				
	Limp				
	Fell down				
	Rocking				
	Wandering around				
	Whole body jerking				
Extremity Movements	(R) arm jerking				
	(L) arm jerking				
	(R) leg jerking				
	(L) leg jerking				
	Random Movement				
Color	Bluish				
	Pale				
	Flushed				
Ey <del>a</del> s	Pupils dilated				
	Turned (R or L)				
	Rolled up				
	Staring or blinking (clarify)				
	Closed				
Mouth	Salivating				
	Chewing				
	Lip smacking				
Verbal Sounds (gagging, talking, throat clearing, etc.)					
Breathing (normal, labored, stopped, noisy, etc.)					
Incontinent (urine or feces)					
Post-Seizure Observation	Confused				
	Sleepy/tired				
	Headache				
	Speech slurring				
	Other				
Length to Orientation					
Parents Notified? (time of call)					
EMS Called? (call time & arrival time)					
Observer's					

Please put additional notes on back as necessary.



#### **Communication Tips**

- Set up a method for communicating with parents/guardians on a daily or weekly basis
- Be a liaison for parents and teachers regarding any status changes
- Have teachers regularly note physical, emotional or cognitive changes
- Create a "substitute teacher" folder with the Seizure Action Plan and other relevant information and keep this folder in a secure location



#### **Tips for Effectively Managing Delegation**

- Know state nurse practice act, school district policies, and applicable state and federal mandates and laws
- Recognize that identifying changes in behavior or seizures does not require a skilled nursing assessment and is part of basic seizure first aid
- Bring parents and school personnel together to attempt to find a workable solution
- Explain to all parties that you are obligated to put the health, safety and welfare of the student first



#### **Tips for Effectively Managing Delegation**

- When a school nurse delegates a task under his/her nursing license the nurse is responsible for the following:
  - Ensuring that the delegate is appropriate
  - Providing training and ongoing assessment and documentation of the competence of a delegate
  - Ongoing assessment of the student's health outcome



# **Stigma and Epilepsy**

Strategies to alleviate psychosocial aspects of epilepsy for students, parent and teachers.



#### Factors that Impact the Student with Seizures

#### Factors:

- Seizures, postictal effects
- Medication side effects
- Underlying brain abnormalities
- Comorbid conditions
- Attitudes, beliefs, experiences

#### Impacts:

- Learning
- Behavior
- Self-concept
- Student achievement
- Stigma
- Psychosocial development
- Overall quality of life



#### Impact on Learning

- As many as 2/3 of children with epilepsy have some type of measureable learning problem
- Seizures may cause short-term memory problems
- AEDs may cause drowsiness, inattention, concentration difficulties, and behavior changes which impact ability to learn



#### Impact on Learning

- Students with uncontrolled seizures have difficulty with learning, memory, concentration, and attention
- Learning problems can persist even after seizures have been controlled
- Accommodations and help should be tailored to address cause(s) of learning difficulties
- School difficulties aren't always epilepsyrelated



# AD(H)D in Students with Epilepsy

- ADD/ADHD is seen in up to 40% of children with epilepsy
- Symptoms may include problems with attention, other executive functions and behaviors.
- Diagnosis of ADD in child requires ruling out seizures, medicines, and other neurological causes first.
- Treating ADD may be as important as treating seizures.



#### **Impact on Psychosocial Development**

- There is an association between seizures/epilepsy and the following:
  - Impaired self-image/self-confidence(shame or embarrassment)
  - Low self-esteem
  - Anxiety, depression
  - Delayed social development

Once seizures are under control, the psychosocial impact may outweigh the medical impact.



# Factors that May Increase Risk of Learning, Behavioral, Psychosocial Issues

- Early age of onset
- Multiple lifetime seizures
- High seizure frequency
- Seizures in school

- Memory deficit
- Gross and fine motor ability
- Slowed motor speed
- Language skills



# A Survey of 20,000 Teens...

- More than 50% had never heard of or read about epilepsy
- 37% said teens with epilepsy are more likely to get picked on
- More than 50% said they would not, or were not sure, if they would date a person with epilepsy
- 19% thought that epilepsy was a form of mental illness
- 52% thought that people often die from seizures

Epilepsy Behav. 2002 Aug;3(4):368-375.



### **Strategies for Reducing Stigma**

- Promote epilepsy education in health curricula for all students – *include seizure first aid*
- Appreciate the unpredictability and hidden nature of epilepsy
- Recognize the spectrum of epilepsy diversity of seizure types, causes, consequences, and experiences
- Be aware of cultural differences
- Support student involvement in extracurricular activities
- Look beyond the seizures assess the impact, coordinate a team approach



### **Strategies for Reducing Stigma**

- Help the student and family work with the medical team on appropriate limitations, precautions, and plans
- Educate all school personnel to address stigma

   (myths, first aid, support strategies)
- Prevent bullying and teasing
- Help enhance independence, address parental over-protectiveness if necessary
- Be a resource. Connect family with the Epilepsy Foundation and other resources in your area



#### Supportive Counseling and Self-Management Strategies

- Medication and treatment adherence
- Safety and lifestyle plans
- Learning and school performance
- Dating, driving and disclosure
- Coping with epilepsy, stress management
- Family involvement



# **Training your Colleagues**

Utilize resources to train school personnel on safe care and assistance in students with seizures.



### **Importance of Training Personnel**

- Helps enlist the full cooperation of school personnel and family
- Optimizes ability to manage seizures and consequences
- Helps ensure full integration of the student in school activities with appropriate accommodations
- Minimizes stigma



#### **Goal of Training for School Personnel**

- School personnel should be able to:
  - Recognize seizures, aftereffects, and other associated problems
  - Provide appropriate first aid
  - Recognize when a seizure is a medical emergency
  - Provide appropriate social and academic support
  - Understand and use the Seizure Action Plan



### **Essential Training Topics**

- What is a seizure? What is epilepsy?
- Who has epilepsy?
- What do seizures look like?
- What are common myths about epilepsy?
- What causes seizures?
- What is appropriate first aid for seizures?
- When is a seizure an emergency?
- How to use a Seizure Observation Record?



#### **More Essential Training Topics**

- What are common seizure triggers?
- What can be done to prevent stigma?
- What is a Seizure Action Plan? How do I use it?
- What safety precautions or accommodations may be needed by the student
- How dietary therapies may impact a child's meals and activities in school



### **Optional Topics as Appropriate**

- Seizures outside the classroom (playground, field trips, cafeteria)
- Seizures in a wheelchair
- Seizures on a school bus
- Seizures in the water
- Special issues in treatment, including use of:
  - dietary therapies
  - the Vagus Nerve Stimulator magnet
  - all forms of rescue medication, including rectal diazepam



#### Where to Find Resources



#### **Epilepsy Foundation Resources**

- www.epilepsyfoundation.org
- Seizure Training for School Personnel Toolkit
- Seizures and You: Take Charge of the Facts(an Epilepsy Awareness Program for Teens)
- Managing Students with Seizures: A Quick Reference Guide for School Nurses
- Brochures, videos, pamphlets, fact sheets, posters



### **Epilepsy Foundation Resources**

- To review the product catalogue online, go to <u>www.epilepsyfoundation.org</u> and visit the Epilepsy Foundation's Store
- Materials may be ordered through the local Epilepsy Foundation affiliate sponsoring this program or by calling 1 (866) 330-2718
- Visit the school nurses section under "Living with Epilepsy"
- Seizure Action Plan forms (customizable)



### **Epilepsy Foundation Resources**

- Downloadable fact sheets on key subjects of interest to school nurses
- Links to other useful information for seizure management
- More detailed medical information is available on the Epilepsy Foundation's website: <u>www.epilepsy.com</u>