

### THE STATE REPORT CARD ON HIGHER EDUCATION



### What is Measuring Up?

The purpose of a state report card is to provide the general public and policymakers with information they can use to assess and improve postsecondary education in each state. Measuring Up 2008 is the fifth in a series of biennial report cards.

The report card grades states in six overall performance categories: Preparation: How adequately does the state prepare students for education and training beyond high school? Participation: Do state residents have sufficient opportunities to enroll in education and training beyond high school? Affordability: How affordable is higher education for students and their families? Completion: Do students make progress toward and complete their certificates or degrees in a timely manner? Benefits: What benefits does the state receive from having a highly educated population? Learning: What is known about student learning as a result of education and training beyond high school?

Grades compare the current performance of each state with the best-performing states, but do not compare with past performance. Key indicators (back page) allow states to compare current performance with past performance.



### PREPARATION



Wyoming's fairly low performance in educating its young population could limit the state's access to a competitive workforce and weaken its economy.

- Eighth graders perform well in math, science, and reading, but their scores in writing are only fair.
- There is a 10% gap between whites and all minorities in the percentage of 18- to 24-year-olds with a high school credential.

### PARTICIPATION





2008 Grade Change Over Time College opportunities for Wyoming residents are only fair.

The likelihood of enrolling in college by age 19 is fair, and a low percentage of working-age adults are enrolled in higher education.

| REPORT CARD |  |
|-------------|--|
| С           |  |
| С           |  |
| F           |  |
| Α           |  |
| D-          |  |
|             |  |
|             |  |

voming

### WHAT DO THE ARROWS MEAN?



State has increased or remained stable on the key indicator in the



State has declined on the key indicator in the category.

See back page for key indicator by category.

### BENEFITS

category.




2008 Grade Change Over Time

A small proportion of residents have a bachelor's degree, and this substantially weakens the state economy.

- Eight percent of Hispanics have a bachelor's degree, compared with 24% of whites.
- If all racial/ethnic groups had the same educational attainment and earnings as whites, total annual personal income in the state would be about \$300 million higher.

### COMPLETION



2008 Grade Change Over Time

Wyoming performs very well-and has improved-in awarding certificates and degrees.

- Fifty-seven percent of college students complete a bachelor's degree within six years.
- However, 49% of Hispanics graduate within six years, compared with 58% of whites.

### LEARNING



2008 Grade

Like all states, Wyoming receives an "Incomplete" in Learning because there is not sufficient data to allow meaningful state-by-state comparisons.

#### 2008 Grade Change Over Time

AFFORDABILITY

Higher education has become less affordable for

- Poor and working-class families must devote 26% of their income, even after aid, to pay for costs at two-year colleges. However, Wyoming is among the top-performing states in the share of income needed to pay
- Financial aid to low-income students is low. For every dollar in Pell Grant aid to students, the state spends only one cent.

## students and their families.

- for public two- and four-year colleges.

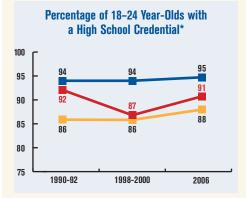
## **CHANGE OVER TIME: KEY INDICATORS**

### Wyoming **2008**

This page reflects Wyoming's performance and progress since the early 1990s on several key indicators.

### PREPARATION

The percentage of young adults in Wyoming who earn a high school diploma has decreased slightly since the early 1990s. High school completion is above the U.S. average but below the top-performing states.

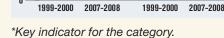


### AFFORDABILITY

The share of family income, after financial aid, needed to pay for college has remained relatively stable at two-year colleges but has risen at fouryear institutions. Wyoming is among the bestperforming states in the share of income needed to pay for public two- and four-year colleges.



# Percentage of Income Needed to Pay for



17

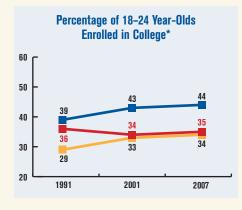
15

10



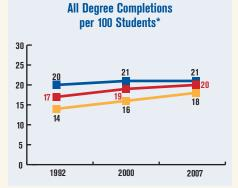
### PARTICIPATION

College enrollment of young adults in Wyoming has declined slightly since the early 1990s. The state is slightly above the national average but below the top states in the percentage of young adults enrolled.



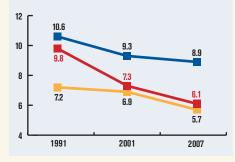
### COMPLETION

The number of undergraduate credentials and degrees awarded in Wyoming, relative to the number of students enrolled, has increased since the early 1990s. Wyoming surpasses the U.S. average and performs near the top states on this measure.



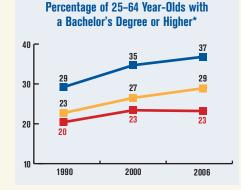
The enrollment of working-age adults, relative to the number of residents without a bachelor's degree, has declined in Wyoming-as it has nationally and in the best-performing states. The percentage attending college in Wyoming is higher than the U.S. average but below the top states.

Percentage of 25-49 Year-Olds Without a **Bachelor's Degree Enrolled in College** 



### BENEFITS

The percentage of residents who have a bachelor's degree has increased slightly in Wyoming, but is still well below the U.S. average and the top states.





152 North Third Street, Suite 705 San Jose, California 95112 Telephone: 408.271.2699 Fax: 408.271.2697 center@highereducation.org www.highereducation.org