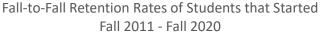
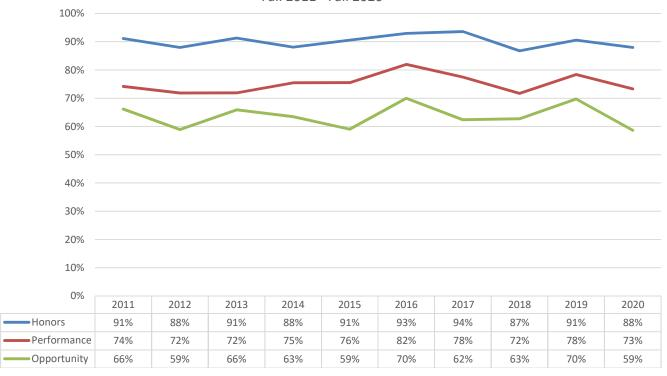
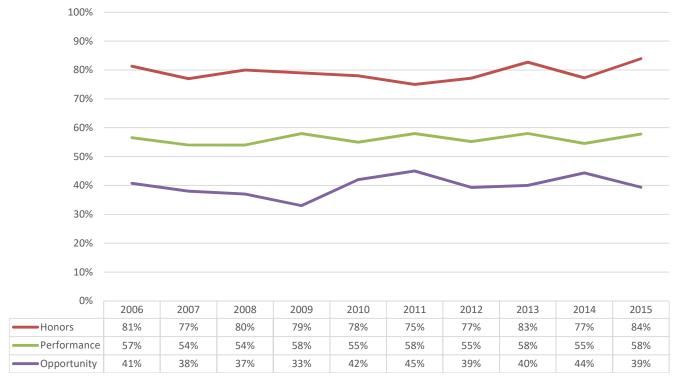
University of Wyoming First-Year, Full-time Students Hathaway Recipients





Six-Year Graduation Rates of Students that Started Fall 2006 - Fall 2015



Hathaway Student Retention Compared to Wyoming High School Graduates First-Time, First-Year, Full-Time Students Students Starting Fall 2011 through Fall 2020*

Students Starting in Fall 2011	# of Students	% of Students	1st Year Cum GPA	Fall-to-Fall Retention	
Honors	351	47%	3.26	91%	
Performance	267	35%	2.57	74%	
Opportunity	136	18%	2.17	66%	
Total Hathaway Students	754		2.82	81%	
WY High School Graduates	812		2.76	77%	

Students Starting in	# of	% of	1st Year	Fall-to-Fall
Fall 2012	Students	Students Students Cum		Retention
Honors	341	47%	3.30	88%
Performance	270	37%	2.52	72%
Opportunity	112	15%	2.05	59%
Total Hathaway Students	723		2.82	77%
WY High School Graduates	754		2.77	75%

Students Starting in Fall 2013	# of Students	% of Students	1st Year Cum GPA	Fall-to-Fall Retention
Honors	347	49%	3.38	91%
Performance	281	39%	2.55	72%
Opportunity	85	12%	2.41	66%
Total Hathaway Students	713		2.94	81%
WY High School Graduates	<i>755</i>		2.90	78%

Students Starting in Fall 2014	# of Students	% of Students	1st Year Cum GPA	Fall-to-Fall Retention	
Honors	369	48%	3.31	88%	
Performance	277	36%	2.58	75%	
Opportunity	115	15%	2.23	63%	
Total Hathaway Students	761		2.90	80%	
WY High School Graduates	803		2.85	78%	

Students Starting in Fall 2015	# of Students	% of Students	1st Year Cum GPA	Fall-to-Fall Retention
Honors	373	48%	3.35	91%
Performance	282	36%	2.66	76%
Opportunity	127	16%	2.17	59%
Total Hathaway Students	782		2.91	80%
WY High School Graduates	831		2.89	78%

Students Starting in Fall 2016	# of Students	% of Students	1st Year Cum GPA	Fall-to-Fall Retention
Honors	323	45%	3.38	93%
Performance	281	39%	2.76	82%
Opportunity	115	16%	2.36	70%
Total Hathaway Students	719		2.97	85%
WY High School Graduates	768		2.92	82%

Students Starting in	# of	% of	1st Year	Fall-to-Fall	
Fall 2017	Students Students		Cum GPA	Retention	
Honors	375	46%	3.38	94%	
Performance	304	38%	2.76	78%	
Opportunity	131	16%	2.23	63%	
Total Hathaway Students	810		2.98	83%	
WY High School Graduates	857		2.93	81%	

Students Starting in	s Starting in # of % of		1st Year	Fall-to-Fall	
Fall 2018	Students	Students	Cum GPA	Retention	
Honors	386	49%	3.41	87%	
Performance	297	38%	2.75	72%	
Opportunity	102	13%	2.30	63%	
Total Hathaway Students	785		3.03	78%	
WY High School Graduates	855		2.98	76%	

Students Starting in	# of	% of	1st Year	Fall-to-Fall
Fall 2019	Students	udents Students Cur		Retention
Honors	370	50%	3.47	91%
Performance	283	38%	2.89	78%
Opportunity	86	12%	2.58	70%
Total Hathaway Students	739		3.16	84%
WY High School Graduates	788		3.09	82%

Students Starting in	# of	% of	1st Year	Fall-to-Fall	
Fall 2020	Students	Students	Cum GPA	Retention	
Honors	442	48%	3.39	88%	
Performance	341	37%	2.76	73%	
Opportunity	133	15%	2.47	59%	
Total Hathaway Students	916		3.04	78%	
WY High School Graduates	960		3.00	77%	

^{*}Students starting in prior summer and continuing in fall are included.

18-Feb-2022

Note: GPAs calculated based on an average of GPA, not the calculation of hours and points.

OIA:SMK:CZ

Hathaway Student Graduation Compared to Wyoming High School Graduates First-Time, First-Year, Full-Time Students Starting Fall 2006 through Fall 2015*

Students Starting in… Fall 2006	# of Students	% of Students	1st Year Cumulative GPA	Fall-to-Fall Retention	Six-Year Grad Rate	Degree GPA
Honors	321	41%	3.31	93%	81%	3.48
Performance	306	39%	2.66	78%	57%	3.18
Opportunity	162	21%	2.21	64%	41%	2.99
Total Hathaway Students	789		2.83	81%	63%	3.26
WY High School Graduates	885		2.78	77%	59%	3.29

Students Starting in Fall 2007	# of Students	% of Students	1st Year Cumulative GPA	Fall-to-Fall Retention	Six-Year Grad Rate	Degree GPA
Honors	342	43%	3.25	88%	77%	3.52
Performance	323	41%	2.51	74%	54%	3.14
Opportunity	125	16%	2.17	64%	38%	2.95
Total Hathaway Students	790		2.78	78%	61%	3.33
WY High School Graduates	836		2.74	76%	58%	3.32

Students Starting in Fall 2008	# of Students	% of Students	1st Year Cumulative GPA	Fall-to-Fall Retention	Six-Year Grad Rate	Degree GPA
Honors	343	41%	3.28	88%	80%	3.54
Performance	334	40%	2.59	78%	54%	3.21
Opportunity	154	19%	2.13	60%	37%	3.03
Total Hathaway Students	831		2.79	79%	61%	3.37
WY High School Graduates	882		2.75	77%	59%	3.35

Students Starting in… Fall 2009	# of Students	% of Students	1st Year Cumulative GPA	Fall-to-Fall Retention	Six-Year Grad Rate	Degree GPA
Honors	319	41%	3.31	89%	79%	3.53
Performance	305	39%	2.62	77%	58%	3.25
Opportunity	154	20%	1.90	53%	33%	2.94
Total Hathaway Students	778		2.76	77%	62%	3.36
WY High School Graduates	829		2.73	74%	58%	3.35

Students Starting in… Fall 2010	# of Students	% of Students	1st Year Cumulative GPA	Fall-to-Fall Retention	Six-Year Grad Rate	Degree GPA
Honors	347	47%	3.26	88%	78%	3.50
Performance	265	36%	2.58	75%	55%	3.19
Opportunity	123	17%	2.07	56%	42%	3.06
Total Hathaway Students	735		2.82	78%	64%	3.35
WY High School Graduates	792		2.75	74%	59%	3.35

Students Starting in… Fall 2011	# of Students	% of Students	1st Year Cumulative GPA	Fall-to-Fall Retention	Six-Year Grad Rate	Degree GPA
Honors	351	47%	3.26	91%	75%	3.53
Performance	267	35%	2.57	74%	58%	3.20
Opportunity	136	18%	2.17	66%	45%	3.04
Total Hathaway Students	754		2.82	81%	64%	3.36
WY High School Graduates	812		2.76	77%	60%	3.35

Students Starting in Fall 2012	# of Students	% of Students	1st Year Cumulative GPA	Fall-to-Fall Retention	Six-Year Grad Rate	Degree GPA
Honors	341	47%	3.30	88%	77%	3.54
Performance	270	37%	2.52	72%	55%	3.16
Opportunity	112	15%	2.05	59%	39%	3.00
Total Hathaway Students	723		2.82	77%	63%	3.37
WY High School Graduates	754		2.77	75%	60%	3.36

Students Starting in Fall 2013	# of Students	% of Students	1st Year Cum GPA	Fall-to-Fall Retention	Six-Year Grad Rate	Degree GPA
Honors	347	49%	3.38	91%	83%	3.55
Performance	281	39%	2.55	72%	58%	3.21
Opportunity	85	12%	2.41	66%	40%	3.07
Total Hathaway Students	713		2.94	81%	68%	3.40
WY High School Graduates	755		2.90	34%	65%	3.39

Students Starting in Fall 2014	# of Students	% of Students	1st Year Cum GPA	Fall-to-Fall Retention	Six-Year Grad Rate	Degree GPA
Honors	369	48%	3.31	88%	77%	3.52
Performance	277	36%	2.58	75%	55%	3.22
Opportunity	115	15%	2.23	63%	44%	3.09
Total Hathaway Students	761		2.90	80%	64%	3.39
WY High School Graduates	803		2.85	78%	61%	3.37

Students Starting in Fall 2015	# of Students	% of Students	1st Year Cum GPA	Fall-to-Fall Retention	Six-Year Grad Rate	Degree GPA
Honors	373	48%	3.35	91%	84%	3.54
Performance	282	36%	2.66	76%	58%	3.23
Opportunity	127	16%	2.17	59%	39%	3.08
Total Hathaway Students	782		2.91	80%	67%	3.40
WY High School Graduates	831		2.89	78%	64%	3.39

Students Starting in… Fall 2016	# of Students	% of Students	1st Year Cum GPA	Fall-to-Fall Retention	<u>Five</u> -Year Grad Rate	Degree GPA
Honors	323	45%	3.38	93%	81%	3.57
Performance	281	39%	2.76	82%	57%	3.31
Opportunity	115	16%	2.36	70%	35%	3.20
Total Hathaway Students	719		2.97	85%	64%	3.45
WY High School Graduates	768		2.92	82%	60%	3.44

Students Starting in Fall 2017	# of Students	% of Students	1st Year Cum GPA	Fall-to-Fall Retention	<u>Four</u> -Year Grad Rate	Degree GPA
Honors	375	46%	3.38	94%	65%	3.66
Performance	304	38%	2.76	78%	30%	3.43
Opportunity	131	16%	2.23	63%	17%	3.19
Total Hathaway Students	810		2.98	83%	44%	3.58
WY High School Graduates	857		2.93	81%	41%	3.57

^{*}Students starting in prior summer and continuing in fall are included.

Note: GPAs calculated based on an average of GPA, not the calculation of hours and points.

17-Feb-2022

OIA:SMK:CZ