CONCRETE PAVEMENT



ASPHALT PAVEMENT


RAISED MEDIAN (HARDSCAPE & LANDSCAPE)



NO TREE IMPACT

PARTIAL OR POTENTIAL TREE IMPACT





GRAND AVENUE: 15TH STREET - 21ST STREET

Page 1- 15th-17th Street

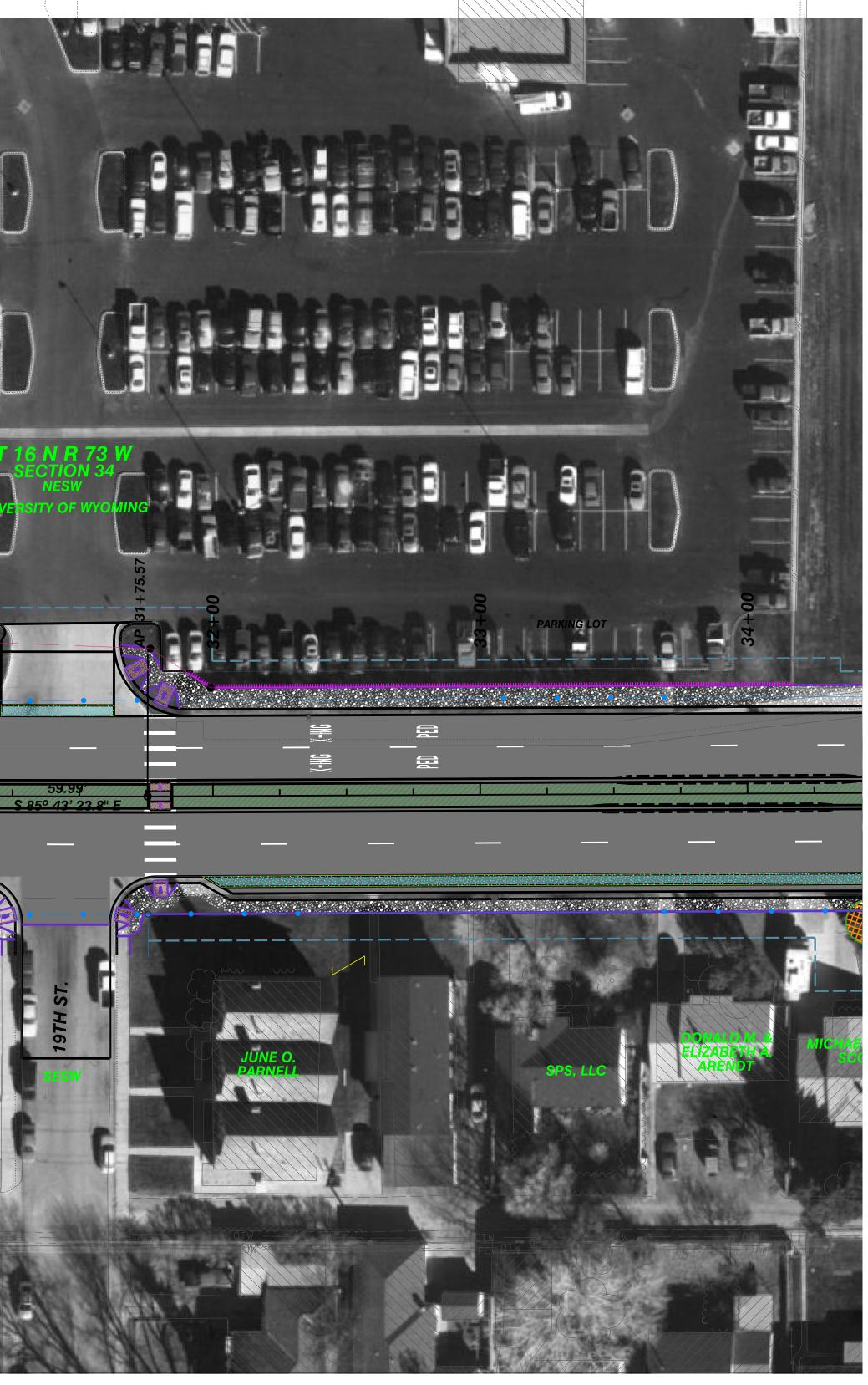
GRAND AVENUE: 15TH STREET - 21ST STREET



<u>S 85° 51' 24.0"</u> 50 51' 7/ N" ------PARKING LOT




Page 2- 17th-19th Street









GRAND AVENUE: 15TH STREET - 21ST STREET



